## MCA/MSU Bull Evaluation Program

2016 Buyer Survey and Impact Report

Daniel D. Buskirk\*, Kevin S. Gould†, and Daniel L. Grooms‡

\*Department of Animal Science
†Michigan State University Extension
‡Department of Large Animal Clinical Sciences

The MCA/MSU Bull Evaluation Program (BEP) is the region's premier central bull appraisal program and facility. The program, in its 28<sup>th</sup> year, is a cooperative effort among the Michigan Cattlemen's Association, Michigan State University, and Plank Farm. The objectives of the program are to, 1) promote performance-evaluated beef cattle and serve as an educational tool to acquaint producers with its overall value, 2) provide a common environment for evaluating young bulls for rate of gain, soundness, and body composition, and 3) aid beef producers in obtaining superior bulls that have been evaluated for growth, breeding and structural soundness, and carcass merit.

In February of 2016, a survey was mailed to buyers of bulls from the BEP over the last three years (2013-2015; n = 124). Forty-four surveys were returned, for a return rate of 35.5%. A summary of survey results are provided in this report, along with calculations of the regional impact of the BEP program.

## Impact of the MCA/MSU Bull Evaluation Program§

- Based on increased sale weights of calves, yearlings, and finished cattle sired by BEP bulls, greater replacement heifer value, and enhanced cull value, compared to an "average" bull, BEP bulls were estimated to net an additional \$26,883 during their lifetime. This equates to \$1,881,785 annually in added value attributed to the program.
- Testing, data, and information provided on the bulls sold in the BEP sale was estimated to be worth \$940 per animal (28.2% of total value), or \$65,800 annually.
- If the BEP did not exist, buyers estimate that they would need to spend an average of \$516 to locate and purchase a bull of similar quality. Annually, this is a \$36,105 savings created by the program.

<sup>§</sup>Data were calculated from survey results from buyers from the last 3 sales, average market prices, total bulls sold, and extrapolating to all buyers. Average market prices were derived from weekly price data series, CattleFax, Centennial, CO. Three-year, average prices from February 2013 through March 2016 were \$223.91/cwt, \$189.48/cwt, and \$143.67/cwt for calves, yearlings, and fed cattle, respectively.

IMPACT \$1.9 million annually

MSU is an affirmative-action, equal-opportunity employer. Michigan State University Extension programs and materials are open to all without regard to race, color, national origin, gender, gender identity, religion, age, height, weight, disability, political beliefs, sexual orientation, marital status, family status or veteran status. Reference to commercial products or trade names does not imply endorsement by MSU Extension or bias against those not mentioned.

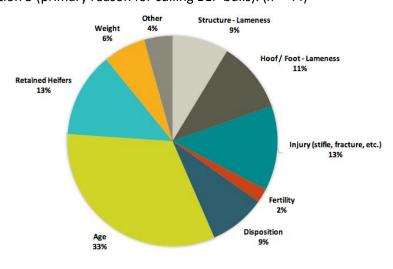


## MCA/MSU Bull Evaluation Program

## 2016 Buyer Survey Report

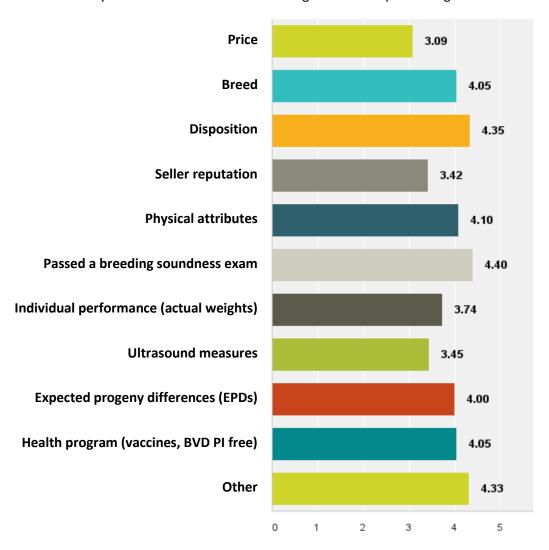
	Survey Question	n	Mean	Min	Max
1.	Approximately, how many cows will you calve in 2017?	44	70.1	5	500
2.	How many bulls, purchased from the BEP, do you currently own?	44	1.8	0	15
3.	How many bulls, not purchased from the BEP, do you currently own?	42	1.6	0	15
4.	How many years do you typically use a herd bull before replacing him?	44	3.5	2	6
5.	What was the primary reason for culling your last BEP bull? (data shown in chart below, $n = 44$ )				
6.	What breed(s) of bull do you typically purchase for your breeding program? (n=45)				
	Angus = 33; Charolais = 5; Hereford = 7; Red Angus = 8; SimAngus = 17; Simmental = 17; Chianina= 1 Other = 1				
7.	How many calves sired by BEP bulls do you sell within 90 days of weaning annually?	30	27.8	0	140
8.	How many more pounds does a calf sired by a BEP bull weigh at				
	weaning, compared to an average calf? (assume avg. steer = 570 lb,	12	47.1	0	130
	heifer = 545 lb at 205 days of age)				
9.	How many cattle sired by BEP bulls do you sell as yearlings annually?	22	21.2	0	140
10.	How many more pounds does a yearling sired by a BEP bull weigh				
	compared to an average yearling? (assume avg. steer = 970 lb, heifer = 930 lb)	8	73.8	0	200
11.	How many cattle sired by BEP bulls do you sell as finished cattle annually?	28	14.1	0	65
12.	How many more pounds at harvest do cattle sired by a BEP bull weigh				
	compared to an average animal? (assume avg. steer = 1260 lb, heifer	10	86.5	0	200
13	•				
10.	· · · · · · · · · · · · · · · · · · ·	36	9.6	0	75
14.	•				
	bulls, considering maternal ability, offspring growth and quality, and	14	\$178.57	0	500
15.	How much more resale/cull value do you receive for BEP bull(s) compared to other bulls?	18	\$122.22	0	750
<ul><li>13.</li><li>14.</li><li>15.</li></ul>	= 1200 lb) How many heifers sired by BEP bulls do you retain as replacements in your herd annually? What is the additional value of a replacement heifer sired by BEP bulls, considering maternal ability, offspring growth and quality, and stayability of the heifer as a brood cow in the herd? How much more resale/cull value do you receive for BEP bull(s)	36 14	9.6 \$178.57	0	75 500

Aggregate response to question 5 (primary reason for culling BEP bulls). (n = 44)



Page **2** of **6** 

16. Rate your consideration of the following items when purchasing a herd sire from the BEP. (n=43)



0=none; 1=very low; 2=low; 3=medium; 4=high; 5=very high

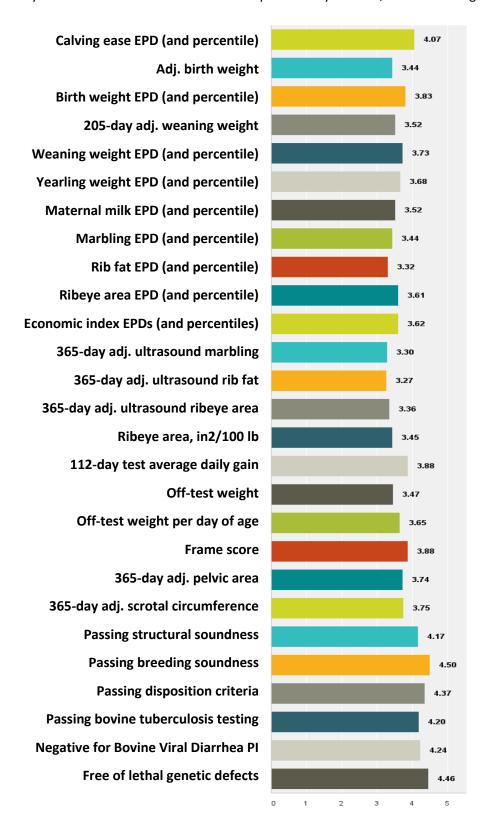
Other

Very high Black / Red

High Feed Backgrounding
Very high Location where bull is from

17. If the MCA/MSU Bull Evaluation Program did not exist, what additional cost would you incur to locate and purchase a bull of similar quality from a different source? (*n*=19)

18. I have viewed the BEP website to view sale information, performance reports, links to bull videos, etc.? (n=43)



0=none; 1=very low; 2=low; 3=medium; 4=high; 5=very high

20. How much more is a bull worth, with the information listed in question 19, compared with a visually similar bull without this information? (n=30)

21. List additional data that you would like to have available on BEP bulls.

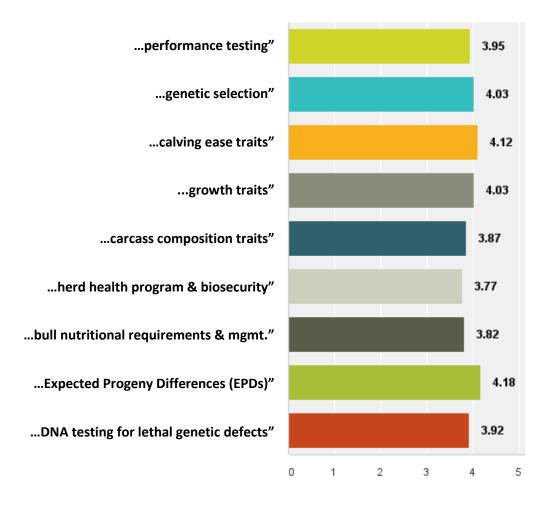
Calving interval on the maternal side of the pedigree

Adult weight of dam and sire

Semen test results at the start of the test and mid test, there were good bulls that did not pass in 2015 in the end due to weather!! One test is only a snapshot.

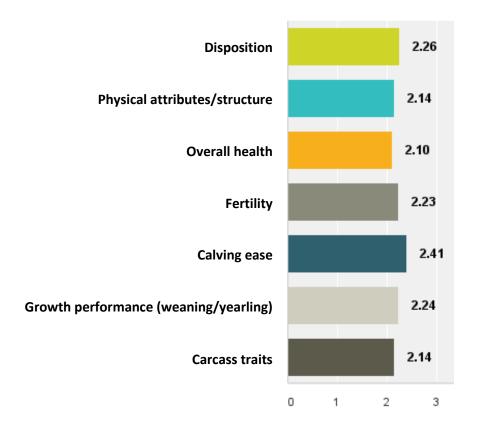
Feed conversion rates

22. Indicate your extent of agreement with the following statements. "The MCA /MSU Bull Evaluation Program has increased my knowledge and use of..." (n=41)



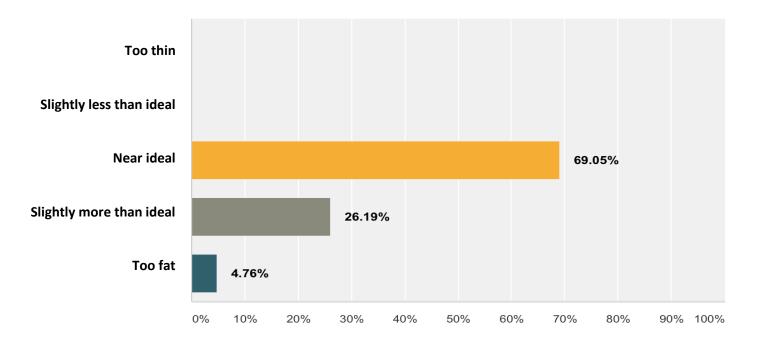
1=strongly disagree; 2=disagree; 3=neither agree nor disagree; 4=agree; 5=strongly agree

23. How have bulls purchased from the BEP met your expectations in the following areas? (n=43)



1=failed to meet expectations; 2=met expectations; 3=exceeded expectations

24. Indicate your overall impression of the breeding body condition of BEP bulls offered for sale: (n=42)



Page 6 of 6